CAMPUS CLIMATE

SURVEY.



University of New Haven



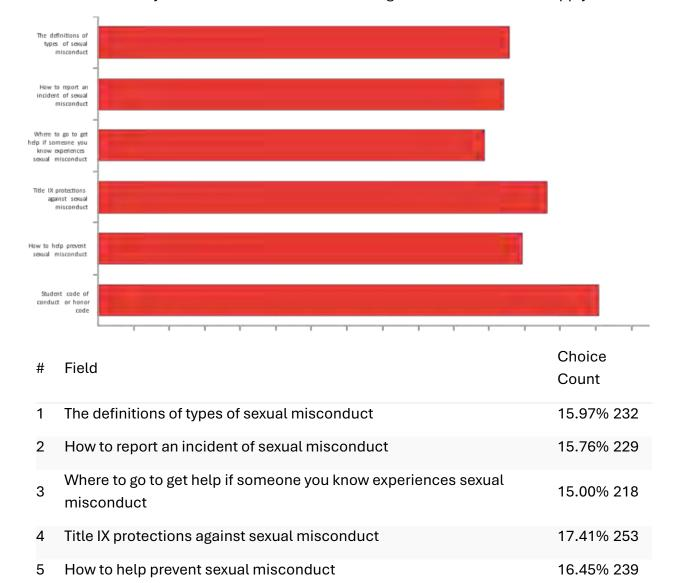
CONTACT:

Barbara J. Lawrence, J.D., M.P.A. Vice President for Institutional Equity and Diversity, Chief Diversity Officer, and Title IX Coordinator blawrence@newhaven.edu The University of New Haven student experience survey was emailed to all undergraduate and graduate students. The University of New Haven sent an email to the student population notifying them of the opportunity to provide feedback and their experiences, which included a link to take the survey. When possible, the University of New Haven provided the class year, residency status, international student status, race/ethnicity, binary gender, and age of the participants.

There is no information provided to the University of New Haven that identified any student that completed this survey. Participants were informed that their responses were confidential and would not identify them, though their responses would be reported in this survey results. All survey questions were optional for participants.

No incentives were provided to participants for completing this survey.

1. Since coming to the University of New Haven, have you received written (e.g., brochures, emails) or verbal information (e.g., presentations, training) from anyone at University of New Haven about the following? Please check all that apply.

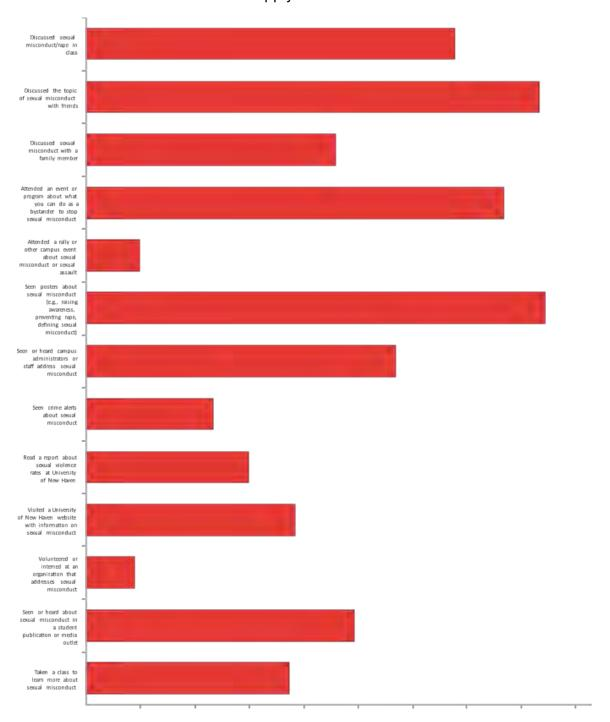


Student code of conduct or honor code

6

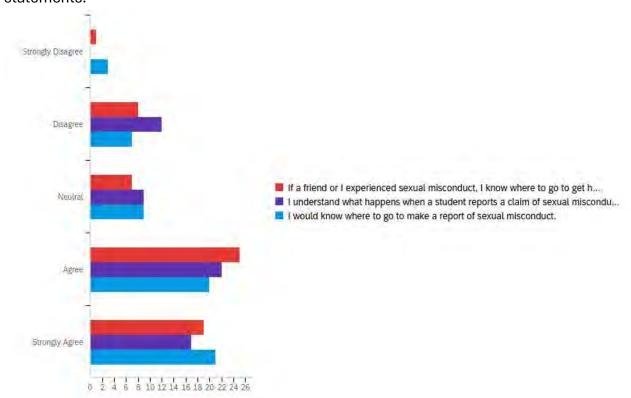
19.41% 282

2. Since you came to the University of New Haven, which of the following have you done? Please check all that apply.



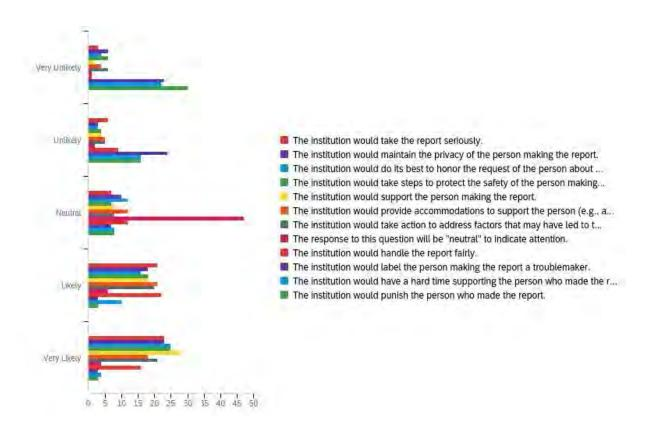
1	Discussed sexual misconduct/rape in class	11.07%	136
2	Discussed the topic of sexual misconduct with friends	13.60%	167
3	Discussed sexual misconduct with a family member	7.49%	92
4 sexual	Attended an event or program about what you can do as a bystander to stop misconduct	12.54%	154
5 assault	Attended a rally or other campus event about sexual misconduct or sexual	1.63%	20
6 rape, d	Seen posters about sexual misconduct (e.g., raising awareness, preventing efining sexual misconduct)	13.76%	169
7	Seen or heard campus administrators or staff address sexual misconduct	9.28%	114
8	Seen crime alerts about sexual misconduct	3.83%	47
9	Read a report about sexual violence rates at University of New Haven	4.89%	60
10 miscon	Visited a University of New Haven website with information on sexual aduct	6.27%	77
11	Volunteered or interned at an organization that addresses sexual misconduct	1.47%	18
12 outlet	Seen or heard about sexual misconduct in a student publication or media	8.06%	99
13	Taken a class to learn more about sexual misconduct	6.11%	75
			1228

3. Using the scale provided, please indicate your level of agreement with the following statements.



		Strong Disago		Disagree		Neutral		Agree		Strongly Agree		
1	If a friend or I experienced sexual misconduct, I know where to get help on campus.	.38%	18	12.65%	52	13.63%	56	39.90%	164	29.44%	121	411
2	I understand what happens when a student reports a claim of sexual 5 misconduct at University of New Haven.	.11%	21	15.82%	65	16.79%	69	33.82%	139	28.47%	117	411
3	I would know where to go to make a report of sexual 6 misconduct	.83%	28	13.17%	54	14.63%	60	37.07%	152	28.29%	116	410

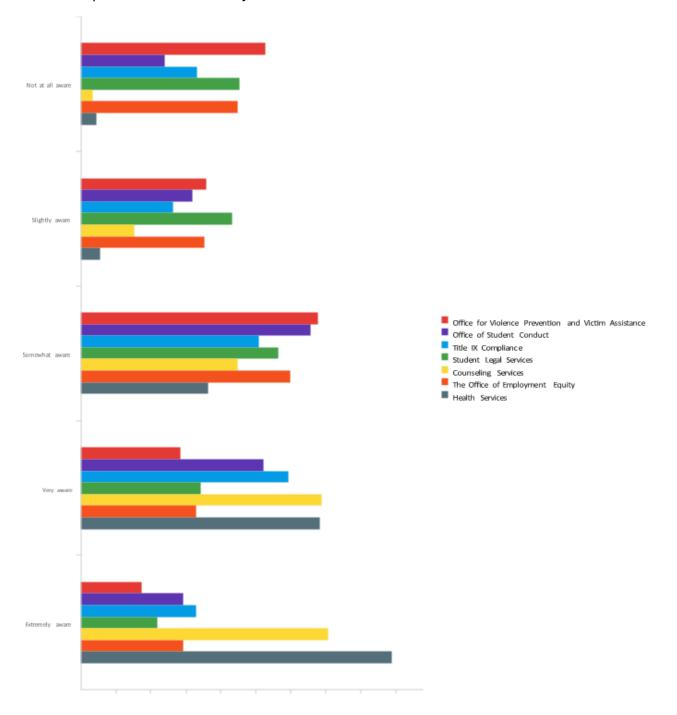
4. The following statements describe how the University of New Haven might handle it if a student reported an incident of sexual misconduct. Using the scale provided, please indicate the likelihood of each statement.



		Very Unl	ikely	Unlik	ely	Neutral	Likely	Very Likely	
1	The institution would take the report seriously.	3.41% 1	14	8.27%	34	13.38% 55	34.06% 140	40.88% 168	411
2	The institution would maintain the privacy of the person making the report.	4.14% 1	17	4.38%	18	14.60% 60	35.77% 147	41.12% 169	411
3	The institution would do its best to honor the request of the person about how to go forward with the case.	3.41% 1	14	6.83%	28	17.07% 70	32.68% 134	40.00% 164	410
4	The institution would take steps to protect the safety of the person making the report.	4.39% 1	18	6.34%	26	14.88% 61	34.15% 140	40.24% 165	410


5	The institution would support the person making the report.	t 2.20% !	9	5.37%	22	17.07% 70	33.90% 139	41.46% 170	410
6	The institution would provide accommodations to support the person (e.g., academic, housing, safety).		19	7.56%	31	20.49% 84	35.85% 147	31.46% 129	410
7	The institution would take action to address factors that may have led to the sexual misconduct.	3.66% t	15	7.56%	31	18.54% 76	33.41% 137	36.83% 151	410
8	The response to this question will be "neutral" to indicate attention.	1.73%	7	3.70%	15	71.60% 290	12.59% 51	10.37% 42	405
9	The institution would handle the report fairly.	2.68%	11	9.25%	38	18.49% 76	37.47% 154	32.12% 132	411
10	The institution would label the person making the report a troublemaker.	31.71%	130	30.24%	124	19.02% 78	10.73% 44	8.29% 34	410
11	The institution would have a hard time supporting the person who made the report.		122	29.51%	121	20.73% 85	13.41% 55	6.59% 27	410
12	The institution would punish the person who made the report.	46.72%	192	24.09%	99	15.33% 63	7.54% 31	6.33% 26	411

5. Please use the following scale to indicate how aware you are of the function of campus and community resources specifically related to sexual misconduct response at the University of New Haven.



		Not at all aware	Slightly aware	Some\ awa		Very aware	Extremely aware	
1	Office for Violence Prevention and Victim Assistance	26.11% 106	17.73% 72	33.50%	136	14.04% 57	8.62% 35	406
2	Office of Student Conduct	11.76% 48	15.69% 64	32.35%	132	25.74% 105	14.46% 59	408
3	Title IX Compliance	16.46% 67	13.02% 53	25.06%	102	29.24% 119	16.22% 66	407
4	Student Legal Services	22.52% 91	21.53% 87	27.97%	113	17.08% 69	10.89% 44	404
5	Counseling Services	1.72% 7	7.60% 31	22.06%	90	33.82% 138	34.80% 142	408
6	The Office of Employment Equity	22.17% 90	17.49% 71	29.56%	120	16.26% 66	14.53% 59	406
7	Health Services	2.21% 9	2.70% 11	17.89%	73	33.58% 137	43.63% 178	408


6. The following statements address stalking victimization. How many times have one or more people done the following things to you



1	Watched or followed you from a distance, or spied on you with a listening device, camera, or GPS [global positioning system]?	90.71	371	0.73%	3	0.00%	0	7.58%	31	0.98%	4	409
2	Approached you or showed up in places, such as your home, workplace, or school when you didn't want them to be there?	89.73%	367	2.20%	9	0.49%	2	6.85%	28	0.73%	3	409
4	Sneaked into your home or car and did things to scare you by letting you 98 know they had been there?	3.28% 39	99 0.	49% 2	1	0.00%	0	1.23%	5 0	.00%	0	406

5	Left you unwanted messages (including text or voice messages)?	86.49%	352	2.46%	10	1.72%	7	7.86%	32	1.47%	6	407
6	Made unwanted phone calls to you (including hang up calls)?	91.67%	374	2.70%	11	1.23%	5	3.92%	16	0.49%	2	408
7	Sent you unwanted emails, instant messages or sent messages through social media apps?	'87.53% 1	358	2.20%	9	2.69%	11	6.85%	28	0.73%	3	409
8	Left you cards, letters, flowers, or presents when they knew you didn't want them to?	96.81% t	394	0.74%	3	0.25%	1	2.21%	9	0.00%	0	407
9	Made rude or mean comments to you online?	90.93%	371	2.45%	10	1.47%	6	4.17%	17	0.98%	4	408
10	Spread rumors about you online, whether they were true or not?		368	2.21%	9	1.72%	7	4.42%	18	1.23%	5	407

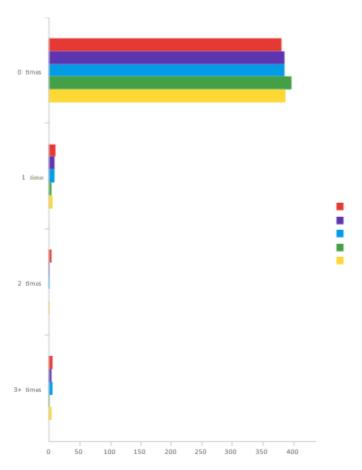
7. The following statements address dating violence victimization. Answer the next questions about any hook-up, boyfriend, girlfriend, husband, or wife you have had, including exes, regardless of the length of the relationship since you enrolled at the University of New Haven.



- Not including horseplay or joking around, the person threatened to hurt me and I thought I might really her hurt.
- Not including horseplay or joking around, the person pushed, grabbed, or shook me.
- Not including horseplay or joking around, the person hit me.
- Not including horseplay or joking around, the person beat me up.
- Not including horseplay or joking around, the person stole or destroyed by property
- Not including horseplay or joking around, the person can scared me without laying a hand on me.

1	Person threatened to hurt me and I thought I might $_{\rm 94.67\%}$ really get hurt		3.20%	12	1.60%	6	0.27% 1	0.27% 1	375
2	Not including horseplay or joking around, the 91.71% person pushed, grabbed, or shook me.	343	5.88%	22	1.60%	6	0.53% 2	0.27% 1	374
3	Not including horseplay or joking around,95.69% the person hit me.		2.70%	10	1.62%	6	0.00% 0	0.00% 0	371
4	Not including horseplay or joking around, the $$98.13\%$$ person beat me up.	367	1.34%	5	0.53%	2	0.00% 0	0.00% 0	374
5	Not including horseplay or joking around, the person stole or destroyed my property. Not including horseplay or joking around,	354	2.67%	10	2.14%	8	0.27% 1	0.27% 1	374
6	the person can scare me without laying a 88.80% 333 hand on me.	5.0)7% 19		3.20% 12		1.33% 5	1.60% 6	375

8. Someone put their penis, fingers, or other objects into my vagina without my consent.



Red-telling lies, threatening to end the relationship, threatening to spread rumors

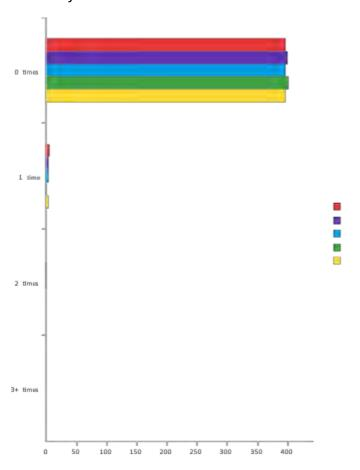
Purple-showing displeasure, criticizing my sexuality or attractiveness, getting angry with me

Blue-Taking advantage of me when I was too drunk or out of it to stop what was happening Green-Threatening to physically harm me or someone close to me

Yellow-Using force, for example holding me down with their body weight, pinning my arms, or having a weapon

1	Telling lies, threatening to end the relationship, threatening to spread rumors about me, making promises I knew were untrue, or continually verbally pressuring me after I said I didn't want to.	94.55% 382	2.97% 12	0.99% 4	1.49% 6	404
2	Showing displeasure, criticizing my sexuality or attractiveness, getting angry but not using physical force, after I said I didn't want to.	96.03% 387	2.23% 9	0.50% 2	1.24% 5	403
3	Taking advantage of me when I was too drunk or out of it to stop what was happening.	95.56% 387	2.47% 10	0.49% 2	1.48% 6	405
4	Threatening to physically harm me or someone close to me.	98.76% 398	0.99% 4	0.00% 0	0.25% 1	403
5	Using force, for example holding me down with their body weight, pinning my arms, or having a weapon.		1.75% 7	0.50% 2	1.00% 4	401

9. Someone put their penis, fingers, or other objects into my butt without my consent by:



Red-telling lies, threatening to end the relationship, threatening to spread rumors

Purple-showing displeasure, criticizing my sexuality or attractiveness, getting angry with me

Blue-Taking advantage of me when I was too drunk or out of it to stop what was happening Green-Threatening to physically harm me or someone close to me

Yellow-Using force, for example holding me down with their body weight, pinning my arms, or having a weapon

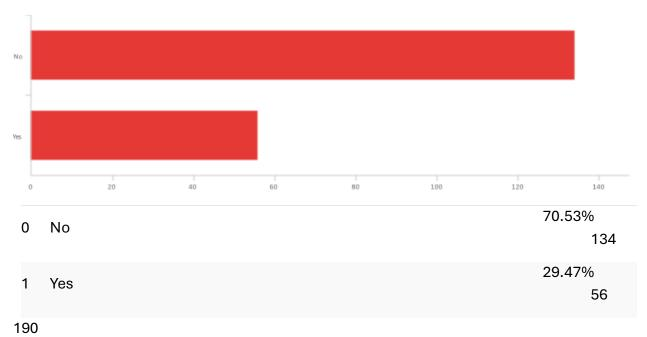
Telling lies, threatening to end the relationship, threatening to

spread rumors about me, making
promises I knew were untrue, or
continually verbally pressuring
me after I said I didn't want to.

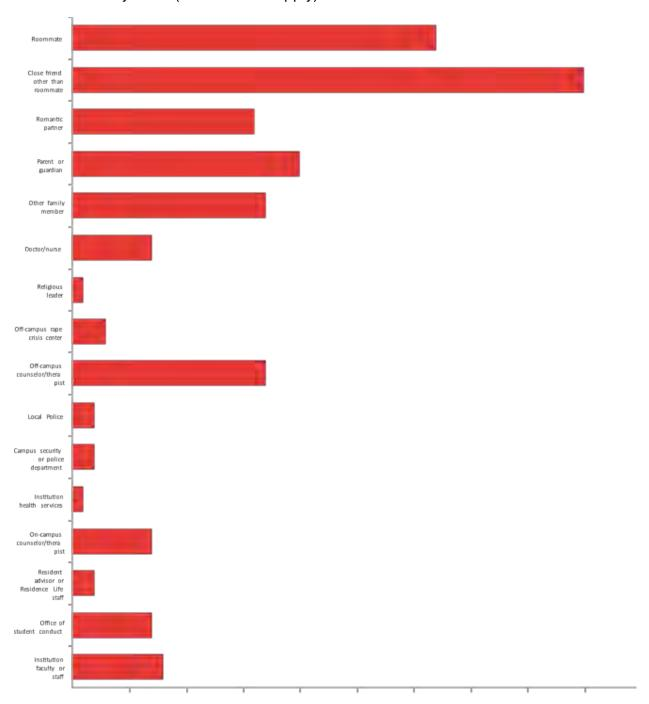
spread rumors about me, making
98.27% 398 1.73% 7 0.00% 0 0.00% 0 405

2	Showing displeasure, criticizing my sexuality or attractiveness, getting angry but not using physical force, after I said I didn't want to.	98.77% 401	0.99% 4	0.25% 1	0.00% 0	406
3	Taking advantage of me when I was too drunk or out of it to stop what was happening.	98.76% 399	0.99% 4	0.25% 1	0.00% 0	404
4	Threatening to physically harm me or someone close to me.	99.75% 403	0.25% 1	0.00% 0	0.00% 0	404
5	Using force, for example holding me down with their body weight, pinning my arms, or having a weapon.	99.01% 399	0.99% 4	0.00% 0	0.00% 0	403

10. Did you tell anyone about the incident before this questionnaire?

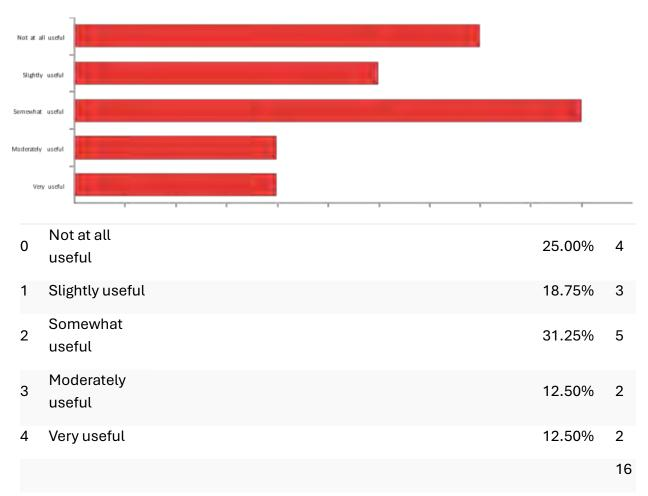


11. Who did you tell (check all that apply)?

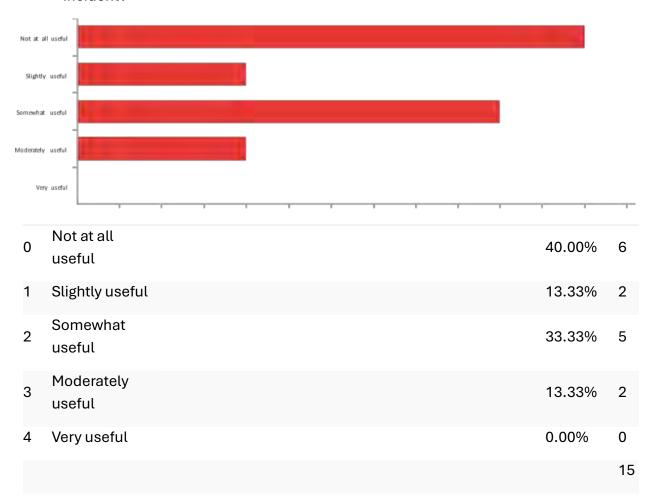


1	Roommate	17.11%	32
2	Close friend other than roommate	24.06%	45
3	Romantic partner	8.56%	16
4	Parent or guardian	10.70%	20
5	Other family member	9.09%	17
6	Doctor/nurse	3.74%	7
7	Religious leader	0.53%	1
8	Off-campus rape crisis center	1.60%	3
9	Off-campus counselor/therapist	9.09%	17
10	Local Police	1.07%	2
11	Campus security or police department	1.07%	2
12	Institution health services	0.53%	1
13	On-campus counselor/therapist	3.74%	7
14	Resident advisor or Residence Life staff	1.07%	2
15	Office of student conduct	3.74%	7
16	Institution faculty or staff	4.28%	8
			187

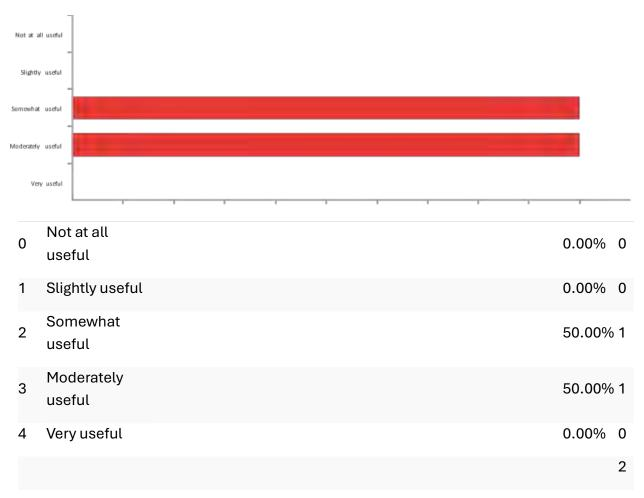
12. How useful was the on-campus counselor/therapist in helping you dela with the incident?



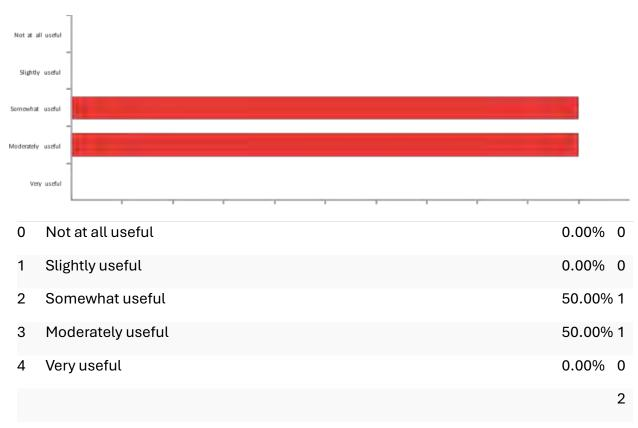
13. How useful were the institution health services in helping you deal with the incident?



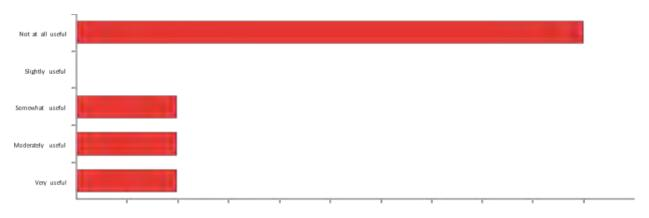
14. How useful was the Office of Student Conduct in helping you deal with the incident?



15. How useful was Residential Life Staff in helping you deal with the incident?



16. How useful was the University faculty or staff in helping you deal with the incident?



0	Not at all useful	62.50%	5
1	Slightly useful	0.00%	0
2	Somewhat useful	12.50%	5 1
3	Moderately useful	12.50%	5 1
4	Very useful	12.50%	5 1
			8

17. In thinking about the events related to sexual misconduct described on the last several pages, would the University of New Haven play a role by..

1	Actively supporting you with either formal or informal resource (e.g., counseling, academic services, meetings or phone calls)?	s 1.97% 4	75.86% 154	22.17%	45	203
2	Apologizing for what happened to you?	4.95% 10	60.40% 122	34.65%	70	202
3	Believing your report?	0.50% 1	72.77% 147	26.73%	54	202
4	Allowing you to have a say in how your report was handled?	1.49% 3	68.66% 138	29.85%	60	201
5	Ensuring you were treated as an important member of the institution?	0.50% 1	73.27% 148	26.24%	53	202
6	Meeting your needs for support and accommodations?	0.99% 2	73.76% 149	25.25%	51	202
7	Creating an environment where this type of experience was safe to discuss?	2.00% 4	73.00% 146	25.00%	50	200
8	Creating an environment where this type of experience was recognized as a problem?	10.61% 21	64.14% 127	25.25%	50	198
9	Not doing enough to prevent this type of experience/s?	58.42% 118	7.92% 16	33.66%	68	202
10	Creating an environment in which this type of experience/s seemed common or normal?	61.39% 124	8.91% 18	29.70%	60	202
11	Creating an environment in which this experience seemed more likely to occur?	63.37% 128	6.93% 14	29.70%	60	202
12	Making it difficult to report the experience/s?	70.20% 139	5.05% 10	24.75%	49	198
13	Responding inadequately to the experience/s, if reported?	66.00% 132	7.50% 15	26.50%	53	200
14	Mishandling your case, if disciplinary action was requested?	64.36% 130	5.94% 12	29.70%	60	202
15	Covering up the experience/s?	64.85% 131	6.93% 14	28.22%	57	202
16	Denying your experience/s in some way?	69.65% 140	3.48% 7	26.87%	54	201
17	Punishing you in some way for reporting the experience/s (e.g., loss of privileges or status)?	69.31% 140	3.47% 7	27.23%	55	202
18	Suggesting your experience/s might affect the reputation of the institution?	65.84% 133	5.45% 11	28.71%	58	202
19	If I am reading each item, I will choose "No" for my answer.	77.61% 156	5.97% 12	16.42%	33	201
20	Creating an environment where you no longer felt like a valued member of the institution?	69.15% 139	3.98% 8	26.87%	54	201
21	Creating an environment where staying at University of New Haven was difficult for you?	69.31% 140	3.96% 8	26.73%	54	202
22	Responding differently to your experience/s based on your sexual orientation?	71.64% 144	1.99% 4	26.37%	53	201
23	Creating an environment in which you felt discriminated against based on your sexual orientation?	72.14% 145	2.49% 5	23.37%	51	201
24	Expressing a biased or negative attitude toward you and/or your experience/s based on your sexual orientation?	72.28% 146	1.49% 3	26.24%	53	202
25	Responding differently to your experience/s based on your race?	72.77% 147	4 25.25%	% 5 1	202	202
26	Creating an environment in which you felt discriminated against based on your race? Expressing a biased or negative attitude toward you and/or	73.27% 148	1.98% 4	24.75%	50	202
27		72.77% 147	1.98% 4	25.25%	51	202

18. Using the scales provided, please indicate the degree to which you agree with the following statements.

#	Field	Strongly Disagree		Disagree		Neutral		Agree		Strongl Agree	,	Total
1	On or around this campus, I feel safe from sexual harassment	4.30%	17	5.06%	20	17.72%	70	38.23%	151	34.68%	137	395
2	On or around this campus, I feel safe from dating violence.	3.80%	15	2.53%	10	17.97%	71	38.48%	152	37.22	147	395
3	On or around this campus, I feel safe from sexual violence.	4.06%	16	3.30%	13	19.29%	76	37.82%	149	35.53%	140	394
4	On or around this campus, I feel safe from stalking.	5.60%	22	7.63%	30	18.58%	73	35.88%	141	32.32%	127	393

19. What is your current age?

>18: 14

18-20: 183

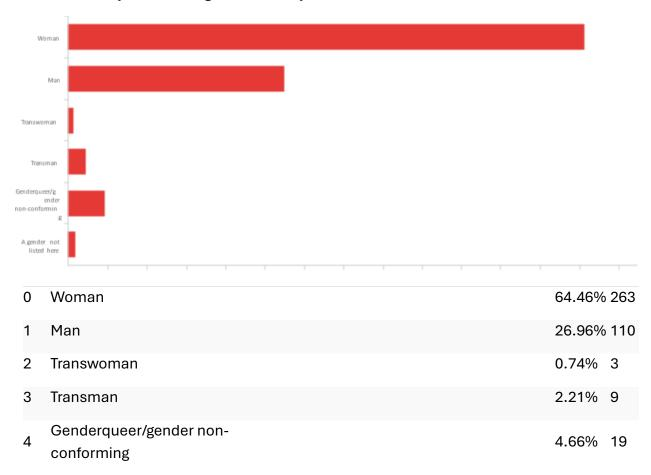
21-25: 130

26-35: 38

36-58: 19

20. What is your current gender identity?

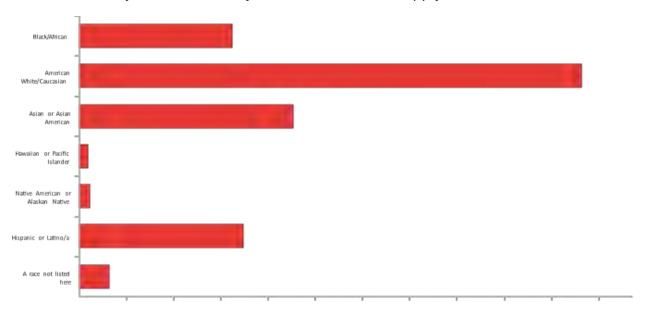
A gender not listed here



408

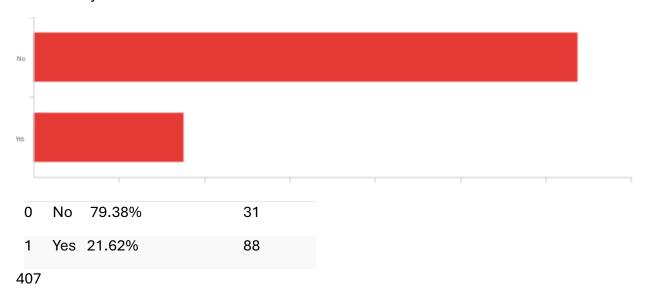
0.98% 4

21. Describe your race/ethnicity. Please check all that apply

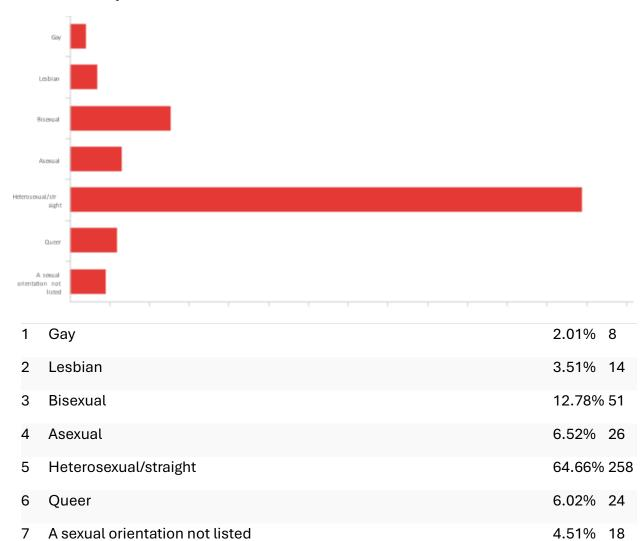


1	Black/African	14.10%	65
2	American White/Caucasian	46.20%	213
3	Asian or Asian American	19.74%	91
4	Hawaiian or Pacific Islander	0.87%	4
5	Native American or Alaskan Native	1.08%	5
6	Hispanic or Latino/a	15.18%	70
7	A race not listed here	2.82%	13
			461

22. Are you an international student

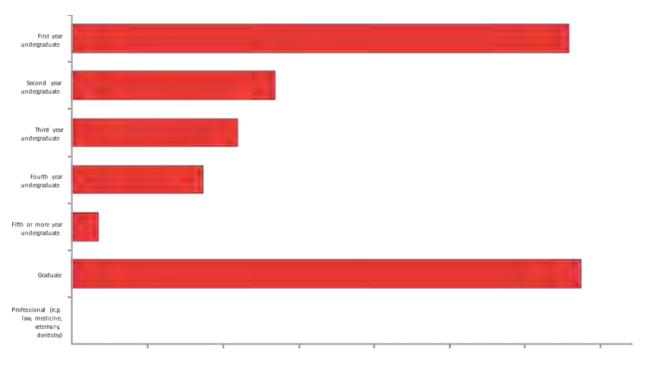


23. What is your sexual orientation?



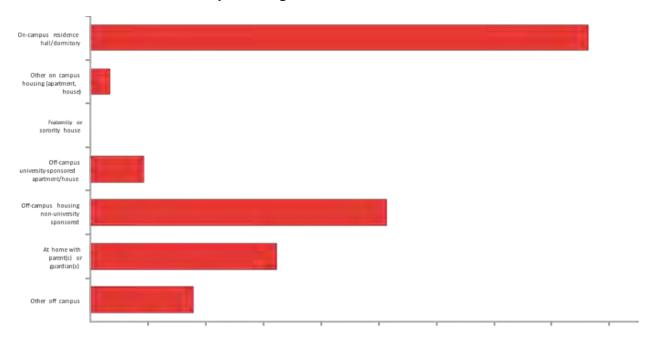
399

24. What year of school are you in?



1	First year undergraduate	32.43%	132
2	Second year undergraduate	13.27%	54
3	Third year undergraduate	10.81%	44
4	Fourth year undergraduate	8.60%	35
5	Fifth or more year undergraduate	1.72%	7
6	Graduate	33.17%	135
7	Professional (e.g. law, medicine, veterinary, dentistry)	0.00%	0
			407

25. Which best describes your living situation?



1	On-campus residence hall/dormitory	42.93%	173
2	Other on campus housing (apartment, house)	1.74%	7
3	Fraternity or sorority house	0.00%	0
4	Off-campus university-sponsored apartment/house	4.71%	19
5	Off-campus housing non-university sponsored	25.56%	103
6	At home with parent(s) or guardian(s)	16.13%	65
7	Other off campus	8.93%	36
			403